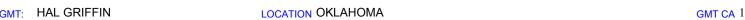
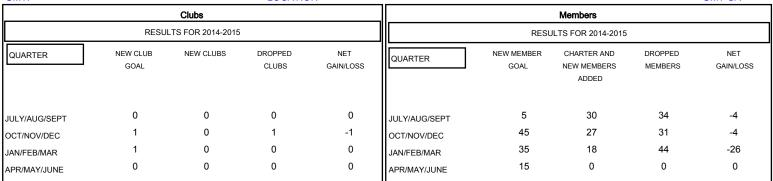


MONTHLY MEMBERSHIP PROGRESS REPORT

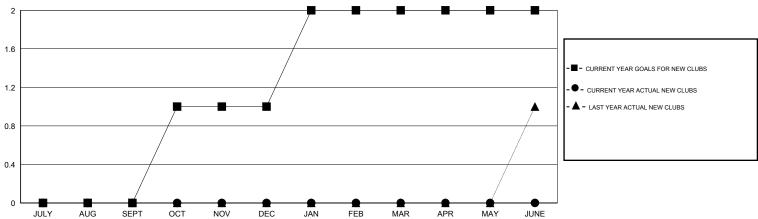
District 3 O

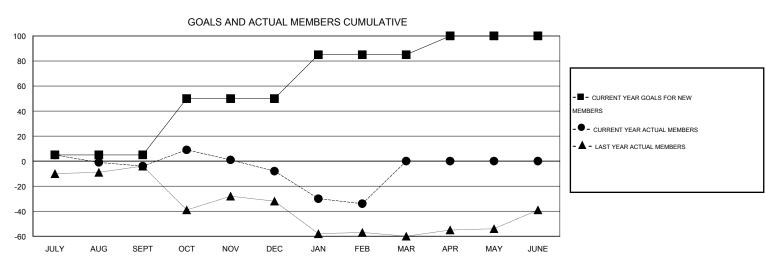
Results as of: 2/28/2015





GOALS AND ACTUAL NEW CLUBS CUMULATIVE





DROPPED CLUBS: 1		25 CLUBS OF 41 ADDED 1 OR MORE NEW MEMBERS	GENDER DISTRIBUTION MALE 594 (64.08%)		
DROPPED MEMBERS			FEMALE	333 (35.92%)	
DECEASED	10	CLICK HERE FOR HEALTH	EAMILY LINIT MEMBERS		208
CLUB CANCELLED	6	ASSESSMENT DATA	FAMILY UNIT MEMBERS		
OTHER	93				101
TOTAL	109		NON-HEAD OF HOUSEHOLD		107